

# STELLAR® TMAX™ ALUMINUM BODIES

The TMAX Aluminum Series is the latest evolution in mechanic service bodies by Stellar Industries. This new series combines the proven crane carrying reliability of the Stellar® Torq-Isolator torsion box with its long standing success in aluminum service bodies. Only Stellar has the unique historical core competencies to successfully bring these two metals together in one mechanics service body.







Since 1993, Stellar has been the industry leader in aluminum tire service bodies to North America's fleet, agriculture, and off-theroad tire service markets. The commitment to building lightweight, yet robust aluminum tire service bodies has allowed Stellar to become the #1 supplier of tire service trucks in North America.

In 2000, Stellar introduced its mechanic service body in the T1, T2 and T3 versions. It featured the revolutionary Torq-Isolator crane compartment and torsion box. The Torq-Isolator crane compartment provides the proven benefit transferring all of the forces of the crane to the chassis frame and stabilizer legs, not through the sidepack compartments.

Stellar also introduced aluminum double-panel doors to the market in 2011. This advancement proved that aluminum construction could be both lightweight yet durable when utilizing superior design and construction techniques.

Now, in 2017, Stellar is combining the proven strength of the Torq-Isolator system with tried and true design and construction techniques and history of success with both steel and aluminum service bodies to give the market the TMAX™ Aluminum Series of mechanic bodies. The steel Torq-Isolator crane compartment and torsion box divert the crane loading forces away from the advanced aluminum sidepacks and tasks them with simply carrying the tools and equipment inside.

The aluminum side-pack design features 1/8" high strength aluminum floors and walls. Stellar has the experience with aluminum construction to properly form, connect, weld, and support each compartment to maximize strength and tool storage capabilities.

The TMAX Aluminum body also features the industry's first aluminum extrusion compartment top. The extruded top is formed of high strength aluminum and features two built-in accessory mounting rails that eliminate the need to drill holes in the compartment tops to mount equipment. The advent of the built-in accessory mounting rails make mounting and relocating accessories a breeze. This rail system also greatly reduces the chance of water intrusion into the compartments. The extruded top also incorporates wire harness channels inside the compartments for easy installation and to keep wires out of the way.

# Stellar TMAX™ Aluminum Weight Comparison

TMAX 1-11 Aluminum:

Weight - 3,050 lbs

780 lbs less than comparable body with steel side packs and aluminum doors 980 lbs less than comparable body with steel side packs and doors

TMAX 2-11 Aluminum:

Weight - 3,695 lbs

865 lbs less than comparable body with steel side packs and aluminum doors 1,065 lbs less than comparable body with steel side packs and doors

TMAX 2-14 Aluminum:

Weight – 3,980 lbs

1,110 lbs less than comparable body with steel side packs and aluminum doors

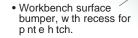
1,440 lbs less than comparable body with steel side packs and doors

HAWKEYE TRUCK EQUIPMENT 515-289-1755 or 1-800-622-8223



# The Best Features in the Industry are Standard on Every Stellar® Model TMAX™ 1 & TMAX™ 2 Aluminum Service Body.

- Extruded top with accessory mouting rail.
- The crane pedesta / compartment s constructed of stee mater a capab e of hand ng the robust ft ng capac ty of Ste ar cranes, nc ud ng Ste ar<sup>®</sup> CDTp us™ equ pped cranes. Th s prov des the same storage space as other non-re nforced compartments.
- The rotat ng master ock system sound y secures each door, and accepts your pad ock of cho ce to protect your va uab e too supp y.
- Exter or mounted ght box prov des max mum protect on for the ghts yet mnm zes ntrus on nto the compartments.
  - Grab handle assists in safety while climbing up and down.
- Slide out step.





Stainless steel billet style hinge has hidden fasteners and a rugged 5/16" stainless steel rod All combined to stand up to years of heavy use




3 Point compression latches positively compress compartment weather strip for weather tightness while allowing easy access



Double spring over center door closures on all vertical doors keeping door in positive open or closed position



Heavy-duty aluminum drawer system. Rated to hold up to the rigors of heavy-duty use. 500 lb capacity drawer slides and hardware, carry a full lifetime warranty.





Encased in a nylon braided loom the standard electrical wiring harness used by Stellar covers all functions and features the use of weather tight connectors Wiring is labeled every 6 inches for idenification



 Every Ste ar mechan c serv ce body features our Torq-Iso ator crane support des gn and so ates the crane compartment from the rest of the s de pack. L ft ng stresses are transferred to the stab zers and box-type subframe, not the compartment doors.

Side pack tops utilize the Stellar exclusive extruded aluminum top t has two accessory mounting rails to eliminate drilling and makes mounting and relocating accessories easy and secure




Full width longbar storage compartment integrated into the rear workbench bumper Removable vise pedestal is standard



1/8 inch aluminum double panel tailgate with hinged arm brackets to provide a stout working surface

# **STELLAR® TELESCOPIC SERVICE CRANES**





#### Stellar® CDTplus™ (Crane Dynamics Technology Plus™)

A proprietary collection of revolutionary features that includes a two way communication and feedback feature a crane boosting feature and an enhanced safety monitoring feature



- The CDTplus™ system is the first radio transmitter in the industry to offer real time capacity feedback to the operator Using a unique 2 color LCD screen the Stellar® CDTplus™ handheld remote will show actual load reach angle and also additional reach possible with the current load
- Through the use of proprietary technology the Stellar® CDTplus™ system can also allow operators who exceed standard capacity to productively operate through that situation by increasing crane capacity to 118% of its normal operating capacity for a short period of time
- Stellar® CDTplus™ equipped cranes feature an enhanced safety system f a
  device intended to monitor the capacity of the crane operates incorrectly the
  crane will put itself into safe mode Safe mode will allow the operator to work
  with the crane at a reduced speed until the safety device is in proper working
  order

## Flip Sheave with Bar Style Activation

The standard two part line position allows for better cable location when making lifts at a high boom angle such as loading into the truck bed  $\,$  t keeps the wire rope further from the boom and prevents rubbing

The new Flip Sheave low profile position designed for the single part line configuration is beneficial when lifting something in a tight location such as inside a cab or under a hood. The low profile configuration creates more room to lift the load and position loads in limited height areas.

Available on telescopic crane models 7621 and up



easy reach for snatch block stowing and the best ability to load items onto the load bed





Low Profile Position



## Stellar® E-Link Control System

The Stellar® E Link Control system is a robust design meant to handle the rigors our industry demands t also offers a multi color backlit design for easy viewing in low light conditions and is P67 rated to resist dust and moisture interference

(Available with Stellar® CDTplus™ only on cranes 7621 and larger)





### Available Cranes

|                                | Model | Crane Rating                 | Boom Length*    | Max Reach*   | Lifting Capacities  | Power Supply   |
|--------------------------------|-------|------------------------------|-----------------|--------------|---|--|
| CDT™ Equipped                  | 3315  | 11,500 ft- bs (1 59 ton m)   | 7' (2 13 m)     | 15' (4 57 m) | 3,200 bs @ 3' 7" (1 451 Kg @ 1 1 m)<br>765 bs @ 15' (345 Kg @ 4 6 m)          | PTO 3 0 gpm @ 2600 psi<br>12 vo t power E/H (Optional) |
|                                | 4421  | 16,000 ft- bs (2 23 ton m)   | 11' (3 35m)     | 21' (6 40 m) | 4,000 bs @ 4' (1 814 kg @ 1 22 m)<br>760 bs @ 21' (345 kg @ 6 40 m)           | PTO 3 0 gpm @ 2600 psi<br>12 vo t power E/H (Optional) |
|                                | 5521  | 29,500 ft- bs (4 1 ton m)    | 11' (3 35 m)    | 21' (6 40 m) | 5,000 bs @ 5'10" (2 268 kg @ 178 m)<br>1,400 bs @ 21' (635 kg @ 6 40 m)       | PTO 8 gpm @ 2500 psi                                   |
| CDTplus <sup>TM</sup> Equipped | 7621  | 44,840 ft- bs* (6 20 ton m)  | 11' (3 35 m)    | 21' (6 40 m) | 7,500 bs @ 5'10" (3 402 kg @ 1 78 m)* 2,135 bs @ 2 1' (965 kg @ 6 40 m)*      | PTO 8 gpm @ 3000 psi                                   |
|                                | 7630  | 44,840 ft- bs* (6 20 ton m)  | 13' 4" (4 06 m) | 30' (9 14 m) | 7,500 bs @ 5' 10" (3 402 kg @ 1 78 m)* 1,490 bs @ 30' (675 kg @ 9 14 m)*      | PTO 8 gpm @ 3000 psi                                   |
|                                | 9621  | 70,800 ft- bs* (9 79 ton m)  | 11' (3 35 m)    | 21' (6 40 m) | 9,000 bs @ 7' 10" (4 082 kg @ 2 39 m)*<br>3,365 bs @ 21' (1 525 kg @ 6 40 m)* | PTO 8 gpm @ 2500 psi                                   |
|                                | 9630  | 70,800 ft- bs* (9 79 ton m)  | 13' 4" (4 06 m) | 30' (9 14 m) | 9,000 bs @ 7' 10" (4 082 kg @ 2 39 m)*<br>2,360 bs @ 30' (1 070 kg @ 9 14 m)* | PTO 8 gpm @ 2500 psi                                   |
|                                | 10621 | 70,800 ft- bs* (9 79 ton m)  | 11' (3 35 m)    | 21' (6 40 m) | 10,000 bs @ 7' (4 536 kg @ 2 13 m)*<br>3,365 bs @ 21' (1 525 kg @ 6 40 m)*    | PTO 8 gpm @ 3000 psi                                   |
|                                | 10630 | 70,800 ft- bs* (9 79 ton m)  | 13' 4" (4 06 m) | 30' (9 14 m) | 10,000 bs @ 7' (4 536 kg @ 2 13 m)*<br>2,360 bs @ 30' (1 070 kg @ 9 14 m)*    | PTO 8 gpm @ 3000 psi                                   |
|                                | 12621 | 77,800 ft- bs* (10 76 ton m) | 11' (3 35 m)    | 21' (6 40 m) | 12,000 bs @ 6.5' (5 443 kg @ 1 96 m)* 3,705 bs @ 21' (1 680 kg @ 6 40 m)*     | PTO 8 gpm @ 3000 psi                                   |
|                                | 12630 | 77,800 ft- bs* (10 76 ton m) | 13' 4" (4 06 m) | 30' (9 14 m) | 12,000 bs @ 6.5' (5 443 kg @ 1 96 m)*<br>2,590 bs @ 30' (1 175 kg @ 9 14 m)*  | PTO 8 gpm @ 3000 psi                                   |

 $<sup>^* \ \</sup>text{With Stellar} \\ \text{@ CDTplus} \\ ^{\text{TM}} \ \text{boost mode} \\ \text{See technical specification brochure or manual for each specific model} \\$ 

#### Stellar Exclusive Service Bodies

| <u>Model</u> | GVWR             | Crane Models      | Cab to Axle  | <u>Length</u> | <u>Height</u> | Comp. Depth | Floor Width |
|--------------|------------------|-------------------|--------------|---------------|---------------|-------------|-------------|
| TMAX1™       | 16,000 - 19,500  | 3315, 4421, 5521  | 60"-84"      | 9'-11'        | 52"           | 22"         | 50"         |
| Aluminum     | (19.5 t re s ze) | 7621, 7630        | (152 213 cm) | (2 74 3 35 m) | (132 cm)      | (56 cm)     | (127 cm)    |
| TMAX2™       | 19,500 and up    | 7621, 7630, 9621, | 84"-120"     | 11'-14'       | 60"           | 22"         | 50"         |
| Aluminum     | (22.5 t re s ze) | 12621, 12630      | (213 305 cm) | (3 35 4 27 m) | (152 cm)      | (56 cm)     | (127 cm)    |

Your local distributor:



Our People. Our Products.

For questions or to place an order, contact HAWKEYE TRUCK EQUIPMENT 515-289-1755 or 1-800-622-8223