


EWINDER

The DuraClass[®] Sidewinder[™]

Strength, Functionality and Versatility,

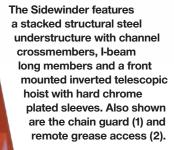
All Year Long!

The unique design of the DuraClass Sidewinder™ body sidewall features a continuous top rail, side and running board configuration. Without an outside seam weld below the top rail, moisture and freeze problems are virtually eliminated! The Sidewinder is able to spread sand or salt up to 25 feet (the width of two full traffic lanes) with continuous feed from the dump body. A tilting side with front discharge allows material to be spread on the centerline for better coverage. Plus, material is discharged in front of the rear axle providing better traction for the operator. Premium high quality construction includes: rugged, COR-TEN® steel, a heavy-duty box braced tailgate, full depth corner posts with additional support added to the right rear post and continuous 100% welding on the body.



STANDARD FEAT SIDEWINDER & S

- Steel options include: AR450, stainless steel and many others
- Spinner baffle kit
- Tailgate chutes for sand or salt to control material flow
- · Grease chain adjusters
- Four section body screens
 3" x 3" mesh, %" diameter rod
 with 1½" x 1½" x ½" angle frame
- Summer Chute



FEATURES — SIDEWINDER & SIDEWINDER



Manual chute control



Discharge box/chute



1) Gear box for chains

The DuraClass[®] Sidewinder Jr.™ **Compact & Capable!**



The 3-4-yard **Sidewinder Jr.™** is ideal for medium-duty truck applications, in addition to winter snow and ice control. Salt and sand are delivered to the front of the Sidewinder Jr.'s tires through a conveyor system, providing added traction for traveling up and down hilly terrain. The compact unit easily maneuvers on narrow roads, metro areas, and locations where minimum clearance is a concern. Plus, Sidewinder bodies provide a lower cost of operation versus traditional spreaders, which are costly and difficult to maintain and store.


URES & OPTIONS SIDEWINDER JR.

- Removable conveyor
- · Pre wet cab shields with cut out available
- Central lube
- Swing gate
- Remote access panel for grease
- Piano style hinge floor
- Aluminum tailgate option
- · Chutes installed in door
- Chain guard



The versatile Sidewinder & Sidewinder Jr. capability with conventional dump body functionality for year-round service!





2) Motor



Specifications

| | SIDEWIN | IDER JR. | SIDEWINDER | | | | | |
|--------------------------------|---------------|-------------|---------------|-------------|--------------|--------------|--------------|--------------|
| Inside Length | 9' | 10' | 9' | 10' | 12' | 13' | 14' | 15' |
| Width | 7' | 7' | 7' | 7' | 7' | 7' | 7' | 7' |
| Body Capacity, yards | 3-4 | 3-4 | 5-7 | 6-7 | 10-12 | 11-13 | 12-14 | 13-15 |
| Material | 3/16" Cor-Ten | | 3/16" Cor-Ten | | | | | |
| Side/Front/Rear Height, inches | 14/44/20 | 14/44/20 | 28/58/36 | 28/58/36 | 40/58/48 | 40/58/48 | 40/58/48 | 40/58/48 |
| Hoist Model | HPT-42-90TM | HPT-42-98TM | HPT-42-90TM | HPT-42-98TM | HPT-53-120TM | HPT-63-130TM | HPT-63-140TM | HPT-63-150TM |
| Weight (Includes Hoist), lbs | 4300 | 4900 | 5582 | 6292 | 7250 | 7930 | 8551 | 9150 |

DuraClass - Durability that Means Business!

With over a century of experience DuraClass continues to deliver the most stylish, rugged and dependable dump bodies and hoists to the work truck industry.

DuraClass designs and manufactures a comprehensive range of premium Class 3–8 dump bodies, hoists, and related equipment.





The DuraClass Sidewinder features premium high quality construction including rugged, COR-TEN® steel and continuous 100% welding on the body.

All bodies shown with some optional equipment. Models and options are subject to change without notice. Vehicles pictured may include optional installed items which may not be standard equipment.



For questions or to place an order, contact HAWKEYE TRUCK EQUIPMENT 515-289-1755 or 1-800-622-8223